

PRODUCT SELECTION GUIDE

DESIGNED BY NATURE, PERFECTED BY BOULDER CREEK™



CONTENTS

Accessories	28-31
Bluffstone	16
Cliffstone	8-9
Clinker Brick	29
Country Ledge	13
Eastern Fieldstone	22
Estate Brick	27
Fast Stak [™]	6-7
Long Island Stak [™]	5
Montana Ledge	14-15
Mountain Blend	21
Ohio Rubble	18-19
Prairie Bluff	10-11
River Rock	24
Sangria	17
Southeastern Ledgestone	12
Splitface	23
Stonebrick	26
Used Brick	27
Venetian Cobble	25
Western Ledge Stak™	4
Weathered Edge	20



THE LOOK AND FEEL OF NATURAL STONE...NOTHING IS MORE HONEST OR MORE ENDURING.

BEAUTIFUL. For some people, good enough is fine. We're not those types of people. We make stone products for discriminating eyes and we distribute them through partners that can deliver an equally high caliber of service. There's value in excellence... but we suspect if you're reading this, you already knew that. You're like us.

RESPONSIBLE. Boulder Creek's respect for the planet runs deep. We're working hard to ensure that our manufacturing process consumes fewer resources and generates less waste. On average, our products are comprised of 75% recycled content and, while making them, we capture and reuse virtually all of the water used in the process.

YOU CAN DO IT YOURSELF. Here's where nature can't compete; Boulder Creek Stone Products are engineered for easy installation. Its reduced weight, consistently flat application surfaces, corner pieces and specially designed accessories make installation easy and produce professional-grade results.

Boulder Creek offers a product palette nearly as wide and deep as nature itself. A great first step is to determine what shape appeals most to you and then explore the range of subtle and dramatic color options. Let's get started!

(FRONT COVER: USED BRICK - TALBOT AND OHIO RUBBLE - OKLAHOMA CRÈME CRÈME)

SEE YOUR LOCAL DEALER OR VISIT BOULDERCREEKSTONE.COM FOR COMPLETE INSTALLATION INSTRUCTIONS.



WESTERN LEDGE STAK™

A groutless pattern, it has the most depth giving it a rough and rugged Western feel.



WESTERN LEDGE STAK*
Arabian



Moroccan



Lasino 54925-5

WESTERN LEDGE STAK*
Appaloosa
54900-2



western ledge stak*
Mustang
54920-3

LONG ISLAND STAK™

A thin stone facing with deep and luxurious tones.



LONG ISLAND STAK*
Alden
\$6385-09



Stoney Brook



Kennedy 56355-17



Berkshire 86350-17



LONG ISLAND STAK*
Ebony
S6310-20



LONG ISLAND STAK*
Pearl
56320-20



Marengo s6330-20

*These items are special order only. Contact your local dealer or Boulder Creek Stone for lead times.



FAST STAK[™]

An elegant, easy-to-install groutless pattern with a clean and textured appearance.



FAST STAK* Artctic Gray S5065-16



Sable



Nema



FAST STAK* Cashmere \$5015-7



FAST STAK*
Black Onyx
55035-09



Velarde





FAST STAK*
Jaffa Beige
S5040-9



Cheyenne Ridge







CLIFFSTONE

Linear and jagged appearance with longer horizontal stones.



Montour S5185-4



Bradford 85190-7



Socorro S5175-20

PRAIRIE BLUFF

A natural, rectangular stone with a fairly weathered texture. An option to drystack.



Alpine S5835-16



PRAIRIE BLUFF Mesquite \$5895-10



PRAIRIE BLUFF Newbury \$5885-7



Red Mountain \$5865-5



Laner 55820-0



Navajo



Prairie bluff Prescott



PRAIRIE BLUFF Winslow 55845-14







COUNTRY LEDGE

An irregular ledgestone, roughhewn and informal with varying heights.



Fossil Beige \$4060-8



Loveland s4040-14



Glacier Buff
s4025-8



West Chester

SOUTHEASTERN LEDGESTONE

A mixture of large, rectangular shapes, it has some weathered edges and some striations.



southeastern ledgestone Barrington \$6155-4



SOUTHEASTERN LEDGESTONE
Misty Gray

S6135-16




SOUTHEASTERN LEDGESTONE
Cajun
S6110-3



SOUTHEASTERN LEDGESTONE
Quincy
S6115-7





MONTANA LEDGE

Rugged, sharp angles and distinct wear are illustrated in this stone.



MONTANA LEDGE Jasper 54655-14



MONTANA LEDGE Cactus Ridge \$4620-8



MONTANA LEDGE Leather Brown \$4650-8



MONTANA LEDGE Rocky Mountain 54610-8



MONTANA LEDGE Suede Gray \$4630-8



SANGRIA The softer rectangular shape replicates the look of quarried stone with a chiseled face.



SANGRIA Silverpointe



SANGRIA Spanish Wheat

BLUFFSTONE

Varying thicknesses with simple striations and a wind eroded, stacked appearance.



Snowdrift \$4850-20CR





OHIO RUBBLE

A large and stately stone. Its chiseled face simulates a castle-like exterior.



OHIO RUBBLE Monroe \$4715-7



OHIO RUBBLE Prairie Mountain 54720-8



оніо RUBBLE Hudson Bay s4760-0



Oklahoma Crème s4750-9



St. Claire





Always see a physical sample prior to purchase. 18



WEATHERED EDGE

The authentic stratification appearance of centuries old stone adds visual interest to any exterior.



weathered edge Fon-Du-Lac



WEATHERED EDGE Trenton \$5135-7

MOUNTAIN BLEND

Combines horizontal ledge stones with large fieldstones - Old World quality.



Barton



Comforts of Home





EASTERN FIELDSTONE

The irregular, full-faced pieces continue to impress with a variety of shapes and colors.



Stonehill

S6015-5



Englewood

56000-5



Walden

S6025-5

SPLITFACE

The appearance of stones that have been split in two revealing colorful veins.



Buckeye Blend



SPLITFACE Michigan \$4290-1



SPLITFACE Great Lakes \$4250-8



SPLITFACE Willows \$4285-0

23



VENETIAN COBBLE

Large pieces with edges that have been sawn with a slightly uniformed rectangular shape.



VENETIAN COBBLE Molise 55930-6



Florence s5940-7



VENETIAN COBBLE Napoli 85900-5

RIVER ROCK

A natural, semi-rounded tumbled shape with varying shapes and sizes.



Minnesota Blend



Comfort Blend



Northern Blend





STONEBRICK

The hybrid of stone and brick, it has irregular shapes and jagged edges.



stonebrick Ferrara 2503-07



STONEBRICK Beringer 2501-07



STONEBRICK Linden 2506-07

USED BRICK Captures the appearance of old-style, hand-crafted brick.



USED BRICK Chicago Used



Old World



Essex



USED BRICK Talbot 1114-07

ESTATE A fairly flat appearance, but with a rough and bumpy surface texture.



Shelby 1204-07

ACCESSORIES

The design for your project shouldn't stop at the stone selection. You can make a huge visual impact with accessories on your project. Electrical outlets, light fixtures, windows, walls, posts, transitions to siding or stucco, fireplace openings: these are all places you can use accessories to add impact to your project.

The full line of Boulder Creek accessories comes in color selections complimentary to every stone we make. You can see the full accessory offering by visiting bouldercreekstone.com.









3 KEYSTONE Light Gray



2 5" TRIM PIECE Light Gray



4 CHISEL FACED SILL Light Gray





5 8" TRIM PIECE Antique Tan



LARGE HEARTHSTONE

Antique Tan





SIZES: 24" Wide x 2 1/2" Thick and available in depths of 16" and 20". Chisel Faces on one long side and both short sides

COLORS: Antique Tan, Cheyenne, Light Gray, Ponderosa, Tivoli





SIZES: 18" x 20" x 1 5/8" COLORS: Antique Tan, Cheyenne, Light Gray, Ponderosa, Tivoli

SILL AND TRIM PIECES

7" Trim

5" Trim

8" Trim



SIZES: 7" x 20" x 2 1/2" COLORS: Antique Tan, Light Gray, Ponderosa, Tivoli



SIZES: 5" x 20" x 1 1/2" COLORS: Antique Tan, Light Gray, Ponderosa, Tivoli



SIZES: 8" x 18" x 1" COLORS: Antique Tan, Light Gray, Ponderosa, Tivoli

Chisel Faced Sill



SIZES: 24" x 3" x 3" COLORS: Antique Tan, Cheyenne, Light Gray, Pewter Gray, Ponderosa, Tivoli

Castle Trim



SIZES: 6" x 6" x 2", 6" x 10" x 2" COLORS: Antique Tan, Light Gray, Ponderosa, Tivoli

WALL CAPS

Flat Wall Cap



SIZES: 12" x 24" x 2 1/2" and 16" x 24" x 2 1/2" COLORS: Antique Tan, Light Gray, Ponderosa, Tivoli

Peaked Wall Cap



SIZES: 12" x 24" x 2 1/2" and 16" x 24" x 2 1/2". All sizes are 3" thick at the peak. COLORS: Antique Tan, Light Gray, Ponderosa, Tivoli

POST CAPS

Flat



SIZES: 16" x 16" x 2 1/2", 18" x 18" x 2 1/2", 20" x 20" x 2 1/2", 24" x 24" x 2 1/2" and 32" x 32" x 2 1/2" COLORS: Antique Tan, Light Gray, Ponderosa, Tivoli

Peaked

SIZES: 24" x 24" x 2 1/2" (4 1/2" thick at the peak) and 32" x 32" x 2 1/2" (5" thick at the peak) COLORS: Antique Tan, Light Gray, Ponderosa, Tivoli

ACCENTS & KEYSTONES

Keystone – Chisel Face



SIZES: 2 1/2" thick, small 8", large 12" COLORS: Antique Tan, Light Gray, Ponderosa, Tivoli

Outlet Trim



SIZES: 6" x 8" x 1 3/4" COLORS: Antique Tan, Light Gray, Ponderosa, Tivoli

Rectangle Light Trim



SIZES: 8" x 12" x 1 1/2" COLORS: Antique Tan, Light Gray, Ponderosa, Tivoli

COLOR PALETTE



Antique Tan



Cheyenne



Light Gray



Ponderosa



Tivoli

3 1



A TRADITION OF QUALITY AND VALUE

Boulder Creek is a family-owned, premier manufacturer of stone and thin brick veneer. Since 1977, we have been committed to offering our customers the finest quality and best selection of products in the industry. We value and treat our customers as long-term partners, striving to exceed their expectations and deliver on our commitment to excellence.

Corporate Headquarters Minneapolis, MN 800.762.5902

bouldercreekstone.com

Boulder Creek products can be installed inside or out by the professional and do-it-yourselfer alike. Please contact your local dealer or go to www.bouldercreekstone.com to get complete installation instructions.

Reproduction variations of the printing process may not accurately reflect product color. Boulder Creek Stone. Printed in the United States on American-made paper.

Photos in this brochure include different installation styles and grouting techniques for your design ideas. Stone coverage is based on a 3/8 - 1/2" grout joint. It is recommended that you contact Boulder Creek Stone or your local dealer to see a product sample prior to making your purchase.







